

## Consortium Board Meeting 10.4.22

#### 1.0 Opening Business

1.1 Call to Order

1.2 Establish Quorum

1.3 Welcome and Introductions

#### 1.0 Opening Business

### **SAEC 2022/23 Member Representative Attendance**

	Rep	8/2	9/6	Total Days Absent
Alpaugh	Troy Hayes	A	P	1
Corcoran Joint	Eduardo Ochoa	P	P	0
Cutler-Orosi	Yolanda Valdez*	P	P	0
Exeter	George Eddy	P	A	1
Farmersville	Paul Sevillano/Sergio Chavez	A	P	1
Hanford	Victor Rosa	P	P	0
Lindsay	Tom Rooney	A	P	1
Sequoias CCD	Brent Calvin*	P	P	0
Tulare	Lucy Van Scyoc	P	P	0
Visalia	Kirk Shrum	A	P	1
Woodlake	Laura Gonzalez	P	P	0

### Agenda: Consortium Board Meeting

- 1.0 Opening Business
- 2.0 Approval of Minutes September 6, 2022
- 3.0 Public Comment
- 4.0 Information Item:
  - 4.1 Tulare County Economic Outlook Adam Peck, Executive Director, WIB Tulare County
  - 4.2 SAEC 2020/21 Report: 2021.22 Enrollment and Fiscal Expenditure—John Werner
  - 4.3 SAEC RISDS Report: The Impact of Adult Education Navigators—Carmen Beccera and Maribel Delgado
  - 4.4 SAEC Governance Update-John Werner
  - 4.5 **CAEP Technical Update**—John Werner
- 5.0 Action Items:
  - 5.1 Virtual Meeting October 4, 2022–Brent Calvin or Yolanda Valdez

6.0 Adjournment

### 2.0 Approval Minutes: August 2, 2022

2.1 Review of Minutes

2.2 Discussion

2.3 Action

#### 3.0 Public Comment



General public comment on any Consortium related topic may be heard at this time. The Board asks that any public comment on an item listed on today's agenda be addressed at the time the item comes up for discussion by the SAEC Board. Please post any public comment using the chat function. Please begin your comments by posting your full name. Public comment will be read into the record by the SAEC Executive Director on behalf of the Board Chair(s) in the order they are entered into the chat window. Public comment shall be limited to 3 minutes per comment and 20 minutes for all comments.

4.1 Tulare County Economic Outlook - Adam Peck, Executive Director, WIB Tulare County

## 4.2 SAEC Report: 2021.22 Enrollment and Fiscal Expenditure- John Werner

COS: 604 unduplicated ESL Non Credit Students

Corcoran Adult School: 90

Cutler-Orosi: 80

Farmersville: 46

Hanford Adult School: 676

Lindsay Adult School: 217

Tulare Adult School: 1,158

Visalia Adult School: 3,075

TOTAL: 5,342

## 4.2 SAEC Report: 2021.22 Enrollment and Fiscal Expenditure- John Werner

2022 23 Vear to Date (VTD) Evpenditure

2022.23 Year to Date (YTD) Expenditure								
Corcoran	Cutler-Orosi	Farmersville	Hanford	Lindsay	COS	Tulare	Visalia	TOTAL
\$320,264	\$333,033	\$98,919	\$872,905	\$95,580	\$278,395	\$3,194,028	\$6,884,053	\$12,077,177
\$74,643	\$88,828	\$10,719	\$292,568	\$24,891	\$82,730	\$1,343,489	\$2,366,488	\$4,284,356
\$16,058	\$27,932	\$3,633	\$90,931	\$11,954	\$62,002	\$311,531	\$719,227	\$1,243,268
\$29,342	\$44,388	\$2,387	\$145,908	\$8,863	\$51,542	\$723,266	\$1,357,138	\$2,362,834
\$26,723	\$4,149	\$12,257	\$18,435	\$10,773	\$0	\$171,611	\$234,106	\$478,054
\$3,493	\$14,882	\$280	\$90,674	\$10,188	\$13,891	\$262,837	\$324,994	\$721,239
\$0	\$0	\$7,500	\$0	\$0	\$3,436	\$15,225	\$48,476	\$74,637
								-
\$0	\$10,054	\$0	\$33,857	\$2,867	\$0	\$0	\$221,861	\$268,639
\$0	\$0	\$0	\$0	0	\$0	\$0	\$28,040	\$28,040
\$150,259	\$190,233	\$36,776	\$672,373	\$69,536	\$213,601	\$2,827,959	\$5,300,330	\$9,461,067
	<u> </u>							
47%	57%	37%	77%	73%	77%	89%	77%	78%
	\$74,643 \$16,058 \$29,342 \$26,723 \$3,493 \$0 \$0	Corcoran         Cutler-Orosi           \$320,264         \$333,033           \$74,643         \$88,828           \$16,058         \$27,932           \$29,342         \$44,388           \$26,723         \$4,149           \$3,493         \$14,882           \$0         \$0           \$10,054         \$0           \$150,259         \$190,233	Corcoran         Cutler-Orosi         Farmersville           \$320,264         \$333,033         \$98,919           \$74,643         \$88,828         \$10,719           \$16,058         \$27,932         \$3,633           \$29,342         \$44,388         \$2,387           \$26,723         \$4,149         \$12,257           \$3,493         \$14,882         \$280           \$0         \$0         \$7,500           \$0         \$10,054         \$0           \$0         \$0         \$0           \$150,259         \$190,233         \$36,776	Corcoran         Cutler-Orosi         Farmersville         Hanford           \$320,264         \$333,033         \$98,919         \$872,905           \$74,643         \$88,828         \$10,719         \$292,568           \$16,058         \$27,932         \$3,633         \$90,931           \$29,342         \$44,388         \$2,387         \$145,908           \$26,723         \$4,149         \$12,257         \$18,435           \$3,493         \$14,882         \$280         \$90,674           \$0         \$0         \$7,500         \$0           \$0         \$10,054         \$0         \$33,857           \$0         \$0         \$0         \$0           \$150,259         \$190,233         \$36,776         \$672,373	Corcoran         Cutler-Orosi         Farmersville         Hanford         Lindsay           \$320,264         \$333,033         \$98,919         \$872,905         \$95,580           \$74,643         \$88,828         \$10,719         \$292,568         \$24,891           \$16,058         \$27,932         \$3,633         \$90,931         \$11,954           \$29,342         \$44,388         \$2,387         \$145,908         \$8,863           \$26,723         \$4,149         \$12,257         \$18,435         \$10,773           \$3,493         \$14,882         \$280         \$90,674         \$10,188           \$0         \$0         \$7,500         \$0         \$0           \$0         \$10,054         \$0         \$33,857         \$2,867           \$0         \$0         \$0         \$0         \$0           \$150,259         \$190,233         \$36,776         \$672,373         \$69,536	Corcoran         Cutler-Orosi         Farmersville         Hanford         Lindsay         COS           \$320,264         \$333,033         \$98,919         \$872,905         \$95,580         \$278,395           \$74,643         \$88,828         \$10,719         \$292,568         \$24,891         \$82,730           \$16,058         \$27,932         \$3,633         \$90,931         \$11,954         \$62,002           \$29,342         \$44,388         \$2,387         \$145,908         \$8,863         \$51,542           \$26,723         \$4,149         \$12,257         \$18,435         \$10,773         \$0           \$3,493         \$14,882         \$280         \$90,674         \$10,188         \$13,891           \$0         \$0         \$7,500         \$0         \$0         \$3,436           \$0         \$10,054         \$0         \$33,857         \$2,867         \$0           \$0         \$0         \$0         \$0         \$0         \$0           \$150,259         \$190,233         \$36,776         \$672,373         \$69,536         \$213,601	Corcoran         Cutler-Orosi         Farmersville         Hanford         Lindsay         COS         Tulare           \$320,264         \$333,033         \$98,919         \$872,905         \$95,580         \$278,395         \$3,194,028           \$74,643         \$88,828         \$10,719         \$292,568         \$24,891         \$82,730         \$1,343,489           \$16,058         \$27,932         \$3,633         \$90,931         \$11,954         \$62,002         \$311,531           \$29,342         \$44,388         \$2,387         \$145,908         \$8,863         \$51,542         \$723,266           \$26,723         \$4,149         \$12,257         \$18,435         \$10,773         \$0         \$171,611           \$3,493         \$14,882         \$280         \$90,674         \$10,188         \$13,891         \$262,837           \$0         \$0         \$7,500         \$0         \$0         \$3,436         \$15,225           \$0         \$10,054         \$0         \$33,857         \$2,867         \$0         \$0           \$0         \$0         \$0         \$0         \$0         \$0         \$0           \$150,259         \$190,233         \$36,776         \$672,373         \$69,536         \$213,601 <t< td=""><td>Corcoran         Cutler-Orosi         Farmersville         Hanford         Lindsay         COS         Tulare         Visalia           \$320,264         \$333,033         \$98,919         \$872,905         \$95,580         \$278,395         \$3,194,028         \$6,884,053           \$74,643         \$88,828         \$10,719         \$292,568         \$24,891         \$82,730         \$1,343,489         \$2,366,488           \$16,058         \$27,932         \$3,633         \$90,931         \$11,954         \$62,002         \$311,531         \$719,227           \$29,342         \$44,388         \$2,387         \$145,908         \$8,863         \$51,542         \$723,266         \$1,357,138           \$26,723         \$4,149         \$12,257         \$18,435         \$10,773         \$0         \$171,611         \$234,106           \$3,493         \$14,882         \$280         \$90,674         \$10,188         \$13,891         \$262,837         \$324,994           \$0         \$0         \$7,500         \$0         \$3,436         \$15,225         \$48,476           \$0         \$10,054         \$0         \$33,857         \$2,867         \$0         \$0         \$221,861           \$0         \$0         \$0         \$0         \$0</td></t<>	Corcoran         Cutler-Orosi         Farmersville         Hanford         Lindsay         COS         Tulare         Visalia           \$320,264         \$333,033         \$98,919         \$872,905         \$95,580         \$278,395         \$3,194,028         \$6,884,053           \$74,643         \$88,828         \$10,719         \$292,568         \$24,891         \$82,730         \$1,343,489         \$2,366,488           \$16,058         \$27,932         \$3,633         \$90,931         \$11,954         \$62,002         \$311,531         \$719,227           \$29,342         \$44,388         \$2,387         \$145,908         \$8,863         \$51,542         \$723,266         \$1,357,138           \$26,723         \$4,149         \$12,257         \$18,435         \$10,773         \$0         \$171,611         \$234,106           \$3,493         \$14,882         \$280         \$90,674         \$10,188         \$13,891         \$262,837         \$324,994           \$0         \$0         \$7,500         \$0         \$3,436         \$15,225         \$48,476           \$0         \$10,054         \$0         \$33,857         \$2,867         \$0         \$0         \$221,861           \$0         \$0         \$0         \$0         \$0

## 4.3 SAEC RISDS Report: The Impact of Adult Education Navigators—Carmen Becerra and Maribel Delgado



















# Navigator Impact & Outreach



## Navigators:



Carmen Becerra ESL (559) 563-3072 cbecerra01@vusd.org

**Adult Ed Navigator** 



Maribel Delgado Health (559) 280-8317 mdelgado@vusd.org

lgado

**Health Care Navigator** 

## Locations

Fall 2022

#### **ESL Navigator (Vacant)**

- Cutler-Orosi Adult School
- Family Education Center
- Farmersville Adult School
- Lindsay Adult School
- Visalia Adult School
- Woodlake Family Resource Center

### Maribel Delgado

- Corcoran Adult School
- Tulare Adult School
- Visalia Adult School
- Employment Connection
- Pixley

#### Carmen Becerra

- Visalia Adult School
- Probation Connection Center
- Farmersville Adult School
- HiSET testing
- Bob Wiley Jail
- South County Detention Center

## Outreach

- Resource Fairs
- College/Job Fairs
- Community Events
- Training Connect WIB & EC (virtual)
- Stakeholder meetings
- CONNECT Meeting
- Partnership Meetings in different communities
- Flyer Distribution
- New Program Awareness

## 4851

## Points of Service

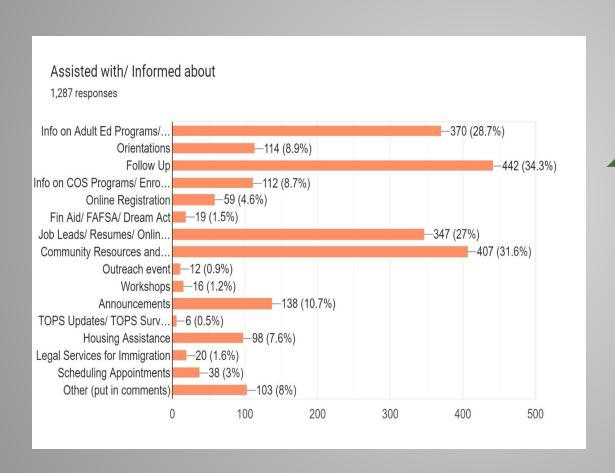
July 2021 - June 2022

## **Student Barriers**

- Homelessness
- Affordable Housing
- Bill Assistance
- Financial resources
- Food
- Medical
- Daycare
- Technology
- Internet Access

- Transportation
- Right to Work
- Job Search/ Online Platforms
- Justice Involved
- EDD
- Language
- Pre-requisites
- Enrollment

## Student Support



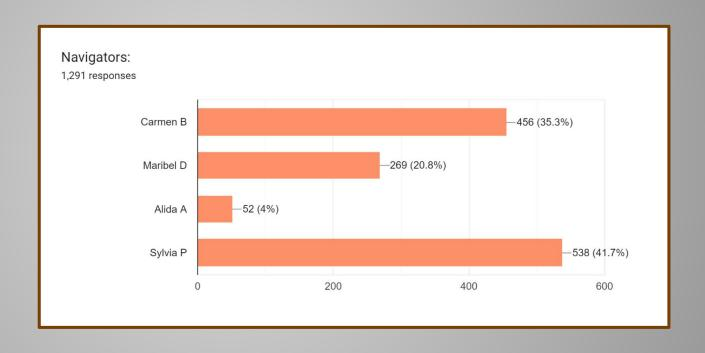


- Info on Programs 4%
- Community Resources 2%
- Job Leads 1%
- Online Registration 1%

#### DATA Factors

- Class presentations
- Size of school sites
- Enrollment numbers per site
- Student enrollment
- Class Announcements
- Orientations
- In class VS. Virtual
- Hybrid
- Referrals
- Phone Calls
- Follow Ups

## Students supported for the end of school year 21 -22

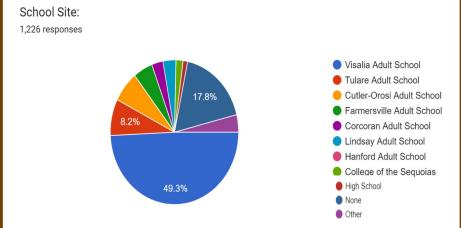


## Students School Sites Contacts

Fall 21/22

Fiscal year totals, 21/22





## School Enrollments

Farmersville 78

Hanford

676

Corcoran 90

Cutler Orosi 80 July 1, 2021-June 30, 2022

Lindsay

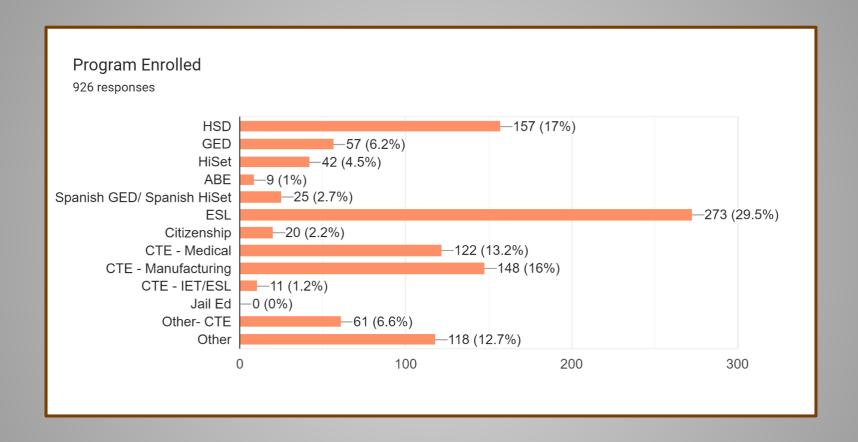
217

**Tulare** 1,158

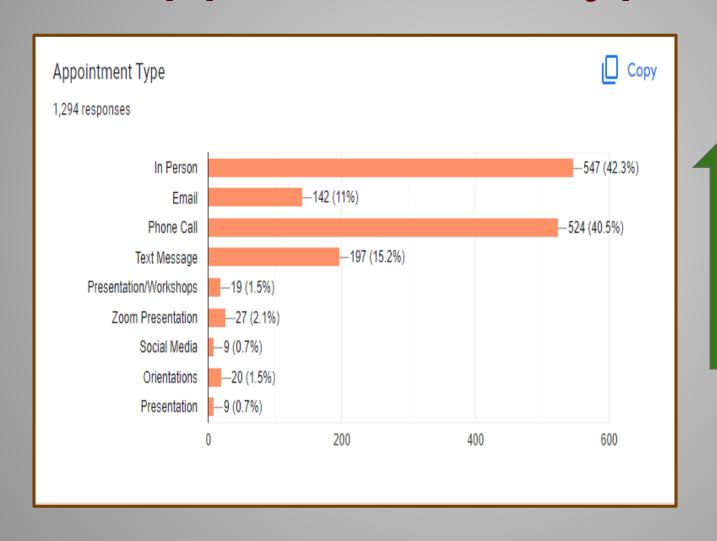
COS 604 ESL Non Credit Students

Visalia 3075

## Service Provision by Program

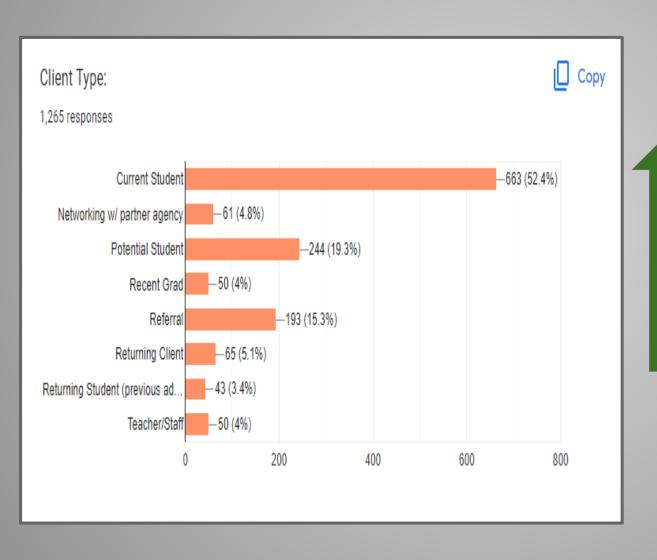


## Appointment Type



In person: 4% Phone calls: 2%

## Client Type



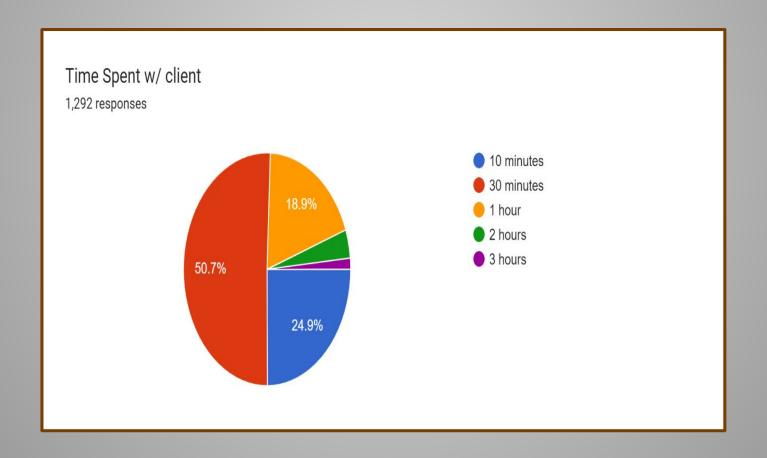
#### Numbers increased:

Potential Student - 6%

Referral - 3%

Returning Clients - 2%

## Average time Spent On Appointment



## How to leverage a Navigator

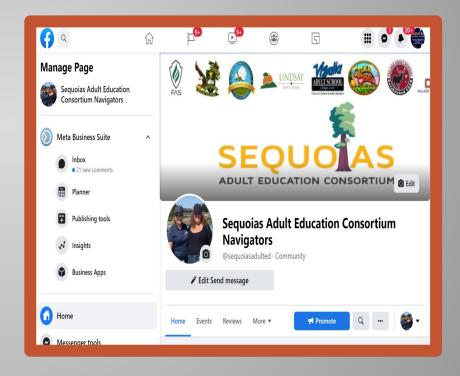
- Staff Referrals
- Class presentations
- Take us into consideration when planning.
- Welcoming Staff
- Flexible with pop in announcements.

## Navigator Barriers

- Program Schedule
- Clinicals/offsites/class location
- Access to students
- Missed Appointments
- Awareness of Support Services.
- Multiple sites per navigator.

## Navigator student/staff connections Resource Wall Social Media





## Student Feedback

"Thank you for everything and always bringing resources into the classroom! Thanks to you I have a job that I love at Joanns in Visalia! I couldn't have done this without your help!" \*translated from Spanish\*

Maria Carrillo - FAS Student

"I am getting more experience, in speaking on the phone and interacting with customers...I feel like my English is getting better."

Bertoldo Zaragoza -ECVisalia

## Teacher Feedback

The Navigators that I've worked with over the years have been a great asset in helping students enroll in the adult education programs and serve as liaisons for other functions that are available through the consortium. I'm thinking about the time you helped Maria with interview prep for her job & the advertising of jobs to our students!

R. Paez-FAS & COAS

Navigator's are such a necessary resource for me. Students have many unusual questions and ideas. I can spend time doing research for each of these students or I can refer them to a navigator who may have already dealt with the situation or question a dozen times. My thing is instruction, and the navigators do their thing. They help our students navigate their lives so that students can dedicate their time with me to instruction.

R. Conwell-TAS

## Student Success Story

ESL Teacher Referral Walk to Navigator office



Student working on Spanish/GED



Reconnected when looking for Employment



Contributing Member of society/Advocate of Adult Ed.



Interview skills
Confidence in abilities
More opportunities to learn and grow with in a new organization

PTA Volunteer and helped in Cafeteria



Able to reach for help

Follow up 1 on 1 appt.
Workplace support



Employed by VUSD Nutritional Srv. at Riverway Elementary



Interview #1
Not successful
Interview #2 - Had
Interview prep support

"Navigator made me feel comfortable. Super super great services! Thanks to her help I now have a job.

Working at Riverway Elementary School. I am super happy, and I want to talk and keep on practicing
my English. I feel comfortable, I like working with kids and keeping busy. The kids make eye contact with
me when I greet them, and that is what I like the most about my new job!" ~ Rosalia R.

## Navigator work beyond direct student facing services

- Facilitate Program Area Committee Meetings
- Prepare and present for PD's
- Participate in PLC's
- Secure outside resources /awareness of program
- Conference with instructional staff on programs
- Provide student voice
- Engage Super Region collaboration
- Engage partner collaboration

## Any Questions?

Thank you!

## 4.4 SAEC Governance Update-John Werner

Requesting from each school district: 2022.2025 Agenda, MOU, Governance Document, Minutes

SCHOOL DISTRICT	AGENDA	REVISED MOU	GOVERANCE DOCUMENT	MINUTES
ALPAUGH	×	Х	Pending	Х
ALIAGGII	^	^	1 cliding	^
COLLEGE OF THE SEQUOIAS	x	x	x	
CORCORAN	х	х	х	Х
CUTLER-OROSI		Pending	Pending	
EXETER	Х	X	Х	
FARMERSVILLE				
HANFORD	Х	X	Х	Х
LINDSAY	X	X	X	Х
TULARE	х	х	х	Х
VISALIA	Х	X	Х	Х
WOODLAKE	Х	X	Х	Х

## 4.5 Adult Education Technical Update—John Werner Due Dates

\* Items with an asterisk are consortium deliverables



#### August 2022

Aug 1: Employment and Earnings Followup Survey

#### September 2022

- Sep 1: 20/21 and 21/22 Member Expense Report due in NOVA (Q4)
- Sep 14: Annual Plan for 202223 due in NOVA \* (Extended for 2022)
- Sep 30: July 1, 2021 to June 30, 2022 Program Area Report (Instructional Hours and Expenses by Program Area; estimates only) in NOVA
- Sep 30: 20/21 and 21/22 Member Expense Report certified by Consortia in NOVA (Q4) \*
- Sep 30: End of Q1

#### October 2022

- Oct 30: 22/23 Member Program Year Budget and Work Plan due in NOVA (Extended for 2022)
- Oct 31: Student data due in TOPSPro (Q1)
- Oct 31: Employment and Earnings Followup Survey

#### November 2022

• Nov 30: 22/23 Member Program Year Budget and Work Plan certified by Consortia in NOVA \* (Extended for 2022)

#### December 2022

- Dec 1: July 1, 2021 to June 30, 2022 Program Area Report (Instructional Hours and Expenses by Program Area; actuals) in NOVA and Certified by Consortium\*
- Dec 1: 20/21, 21/22 & 22/23 Member Expense Report Due in NOVA (Q1)
- Dec 31: 20/21, 21/22 & 22/23 Member Expense Report certified by Consortia in NOVA (Q1) \*
- Dec 31: End of Q2

4.5 Adult Education Technical Update—John Werner

Legislative Update...

AB 1491 by Assemblymember Kevin McCarty (D-Sacramento) – Adult education: consortia: carryover of allocated funds.

Signed into law 9.25.22

20% carryover cap on consortium allocation.

Language contains special safety reliefs for planned carryover and corrective action planning. Applies to consortium total. Guidance language pending.

## 4.6 Adult Education Technical Update—John Werner Professional Development







http://www.calpro-online.org/

SEQUOAS

ADULT EDUCATION CONSORTIUM

https://calendar.google.com/calendar?cid=YmJzOXA1b2Q3YmdhYjNqOXJsNzBkbGcxb29AZ3JvdXAuY2FsZW5kYXIuZ29vZ2xlLmNvbQ



https://otan.us/

#### 5.0 Action Items:

#### 5.1 Virtual Meeting November 1, 2022–Brent or Yolanda

- AB361 was signed into law by the Governor on 9/17
- AB361 allows public meetings to continue virtually as they have until 2024.
- One difference though is that the board must vote to hold their next meeting virtually. We did not have to do this before AB361. The vote must happen within 30 days of the planned meeting.
- We will now have a standing action item on our agendas to approve virtual meetings so we can be compliant with the law.

6.0 Adjournment:

Next Meeting: 11/1/2022 @ 8AM via Zoom